
COUNTY OF SAN LUIS OBISPO SINGLE AUDIT REPORT FOR THE YEAR ENDED JUNE 30, 2016

COUNTY OF SAN LUIS OBISPO SINGLE AUDIT REPORT FOR THE YEAR ENDED JUNE 30, 2016

TABLE OF CONTENTS

	<u>Page</u>
Independent Auditor's Report on Internal Control over Financial Reporting and on Compliance and Other Matters Based on an Audit of Financial Statements Performed in Accordance with <i>Government Auditing Standards</i>	1
Independent Auditor's Report on Compliance for Each Major Program and on Internal Control Over Compliance Required by the Uniform Guidance	3
Schedule of Expenditures of Federal Awards	5
Notes to Schedule of Expenditures of Federal Awards	11
Schedule of Findings and Questioned Costs	13
Supplementary Schedule of Grant Expenditures	
Schedule of the Governor's Office of Emergency Services and the Board of State and Community Corrections Grant Expenditures	17
Aviation Passenger Facility Charge Program	
Independent Auditor's Report on Schedule of Passenger Facility Charge Revenues and Expenses	18
Independent Auditor's Report on Compliance with Requirements Applicable to the Passenger Facility Charge Program and on Internal Control Over Compliance	20
Independent Auditor's Report on Internal Control Over Financial Reporting and on Compliance and Other Matters Based on an Audit of the Schedule of Passenger Facility Charge Revenues and Expenses Performed in Accordance	
with Government Auditing Standards	22
Schedule of Passenger Facility Charge Revenues and Expenses	24
Schedule of Current Year Findings and Questioned Costs – Airport Passenger Facility Charge Program	25
Status of Prior Year Findings and Questioned Costs – Airport Passenger Facility Charge Program	26



BAKERSFIELD OFFICE (MAIN OFFICE)

4200 TRUXTUN AVENUE SUITE 300

BAKERSFIELD, CA 93309

TEL 661.324.4971

FAX 661,324,4997

EMAIL info@bacpas.com

FRESNO OFFICE

7673 N. INGRAM AVENUE

SUITE 101

FRESNO, CA 93711

TEL 559,476,3592

FAX 559.476.3593

PASADENA OFFICE

260 S. LOS ROBLES AVENUE

SUITE 310

PASADENA, CA 91101

TEL 626,204,6542

STOCKTON OFFICE

5250 CLAREMONT AVENUE

SUITE 150

STOCKTON, CA 95207

TEL 209.451.4833

REGISTERED with the Public Company Accounting Oversight Board and MEMBER of the American Institute of Certified Public Accountants

BROWN ARMSTRONG

Certified Public Accountants

INDEPENDENT AUDITOR'S REPORT ON INTERNAL CONTROL OVER FINANCIAL REPORTING AND ON COMPLIANCE AND OTHER MATTERS BASED ON AN AUDIT OF FINANCIAL STATEMENTS PERFORMED IN ACCORDANCE WITH GOVERNMENT AUDITING STANDARDS

Board of Supervisors County of San Luis Obispo San Luis Obispo, California

We have audited, in accordance with the auditing standards generally accepted in the United States of America and the standards applicable to financial audits contained in *Government Auditing Standards* issued by the Comptroller General of the United States, the financial statements of the governmental activities, the business-type activities, the discretely presented component unit, each major fund, and the aggregate remaining fund information of the County of San Luis Obispo (the County), as of and for the year ended June 30, 2016, and the related notes to the financial statements, which collectively comprise the County's basic financial statements, and have issued our report thereon dated December 21, 2016. Our report includes a reference to other auditors who audited the financial statements of the First 5 San Luis Obispo County, a discretely presented component unit, as described in our report on the County's financial statements. This report does not include the results of the other auditors' testing of internal control over financial reporting or compliance and other matters that are reported on separately by those auditors.

Internal Control over Financial Reporting

In planning and performing our audit of the financial statements, we considered the County's internal control over financial reporting (internal control) to determine the audit procedures that are appropriate in the circumstances for the purpose of expressing our opinions on the financial statements, but not for the purpose of expressing an opinion on the effectiveness of the County's internal control. Accordingly, we do not express an opinion on the effectiveness of the County's internal control.

A deficiency in internal control exists when the design or operation of a control does not allow management or employees, in the normal course of performing their assigned functions, to prevent, or detect and correct, misstatements on a timely basis. A material weakness is a deficiency, or a combination of deficiencies, in internal control, such that there is a reasonable possibility that a material misstatement of the entity's financial statements will not be prevented, or detected and corrected on a timely basis. A significant deficiency is a deficiency, or a combination of deficiencies, in internal control that is less severe than a material weakness, yet important enough to merit attention by those charged with governance.

Our consideration of internal control was for the limited purpose described in the first paragraph of this section and was not designed to identify all deficiencies in internal control that might be material weaknesses or significant deficiencies. Given these limitations, during our audit we did not identify any deficiencies in internal control that we consider to be material weaknesses. However, material weaknesses may exist that have not been identified.

Compliance and Other Matters

As part of obtaining reasonable assurance about whether the County's financial statements are free from material misstatement, we performed tests of its compliance with certain provisions of laws, regulations, contracts, and grant agreements, noncompliance with which could have a direct and material effect on the determination of financial statement amounts. However, providing an opinion on compliance with those provisions was not an objective of our audit and, accordingly, we do not express such an opinion. The results of our tests disclosed no instances of noncompliance or other matters that are required to be reported under *Government Auditing Standards*.


Purpose of this Report

The purpose of this report is solely to describe the scope of our testing of internal control and compliance and the results of that testing, and not to provide an opinion on the effectiveness of the County's internal control or on compliance. This report is an integral part of an audit performed in accordance with *Government Auditing Standards* in considering the County's internal control and compliance. Accordingly, this communication is not suitable for any other purpose.

BROWN ARMSTRONG
ACCOUNTANCY CORPORATION

Brown Armstrong Secountarcy Corporation

Bakersfield, California December 21, 2016



BAKERSFIELD OFFICE (MAIN OFFICE)

4200 TRUXTUN AVENUE SUITE 300

BAKERSFIELD, CA 93309

TEL 661.324.4971

FAX 661,324, 4997

EMAIL info@bacpas.com

FRESNO OFFICE

7673 N, INGRAM AVENUE

SUITE 101

FRESNO, CA 93711

TEL 559,476,3592

FAX 559.476.3593

PASADENA OFFICE

260 S. LOS ROBLES AVENUE

SUITE 310

PASADENA, CA 91101

TEL 626,204,6542

STOCKTON OFFICE

5250 CLAREMONT AVENUE

SUITE 150

STOCKTON, CA 95207

TEL 209.451.4833

BROWN ARMSTRONG

Certified Public Accountants

INDEPENDENT AUDITOR'S REPORT ON COMPLIANCE FOR EACH MAJOR PROGRAM AND ON INTERNAL CONTROL OVER COMPLIANCE REQUIRED BY THE UNIFORM GUIDANCE

Board of Supervisors County of San Luis Obispo San Luis Obispo, California

Report on Compliance for Each Major Federal Program

We have audited the County of San Luis Obispo's (the County) compliance with the types of compliance requirements described in the U.S. Office of Management and Budget (OMB) *Compliance Supplement* that could have a direct and material effect on each of the County's major federal programs for the year ended June 30, 2016. The County's major federal programs are identified in the summary of auditor's results section of the accompanying schedule of findings and questioned costs.

Management's Responsibility

Management is responsible for compliance with federal statutes, regulations, and the terms and conditions of its federal awards applicable to its federal programs.

Auditor's Responsibility

Our responsibility is to express an opinion on compliance for each of the County's major federal programs based on our audit of the types of compliance requirements referred to above. We conducted our audit of compliance in accordance with auditing standards generally accepted in the United States of America; the standards applicable to financial audits contained in *Government Auditing Standards*, issued by the Comptroller General of the United States; and the audit requirements of Title 2 U.S. Code of Federal Regulations Part 200, Uniform Administrative Requirements, Cost Principles, and Audit Requirements for Federal Awards (Uniform Guidance). Those standards and the Uniform Guidance require that we plan and perform the audit to obtain reasonable assurance about whether noncompliance with the types of compliance requirements referred to above that could have a direct and material effect on a major federal program occurred. An audit includes examining, on a test basis, evidence about the County's compliance with those requirements and performing such other procedures as we considered necessary in the circumstances.

We believe that our audit provides a reasonable basis for our opinion on compliance for each major federal program. However, our audit does not provide a legal determination of the County's compliance.

Opinion on Each of the Major Federal Programs

In our opinion, the County complied, in all material respects, with the types of compliance requirements referred to above that could have a direct and material effect on each of its major federal programs for the year ended June 30, 2016.

Report on Internal Control over Compliance

Management of the County is responsible for establishing and maintaining effective internal control over compliance with the types of compliance requirements referred to above. In planning and performing our audit of compliance, we considered the County's internal control over compliance with the types of requirements that could have a direct and material effect on each major federal program to determine the auditing procedures that are appropriate in the circumstances for the purpose of expressing an opinion on compliance for each major federal program and to test and report on internal control over compliance in accordance with the Uniform Guidance, but not for the purpose of expressing an opinion on the effectiveness of internal control over compliance. Accordingly, we do not express an opinion on the effectiveness of the County's internal control over compliance.

A deficiency in internal control over compliance exists when the design or operation of a control over compliance does not allow management or employees, in the normal course of performing their assigned functions, to prevent, or detect and correct, noncompliance with a type of compliance requirement of a federal program on a timely basis. A material weakness in internal control over compliance is a deficiency, or combination of deficiencies, in internal control over compliance, such that there is a reasonable possibility that material noncompliance with a type of compliance requirement of a federal program will not be prevented, or detected and corrected, on a timely basis. A significant deficiency in internal control over compliance is a deficiency, or a combination of deficiencies, in internal control over compliance with a type of compliance requirement of a federal program that is less severe than a material weakness in internal control over compliance, yet important enough to merit attention by those charged with governance.

Our consideration of internal control over compliance was for the limited purpose described in the first paragraph of this section and was not designed to identify all deficiencies in internal control over compliance that might be material weaknesses or significant deficiencies. We did not identify any deficiencies in internal control over compliance that we consider to be material weaknesses. However, material weaknesses may exist that have not been identified.

The purpose of this report on internal control over compliance is solely to describe the scope of our testing of internal control over compliance and the results of that testing based on the requirements of the Uniform Guidance. Accordingly, this report is not suitable for any other purpose.

Report on Schedule of Expenditures of Federal Awards Required by the Uniform Guidance

We have audited the financial statements of the governmental activities, the business-type activities, the discretely presented component unit, each major fund, and the aggregate remaining fund information of the County, as of and for the year ended June 30, 2016, and the related notes to the financial statements. which collectively comprise the County's basic financial statements. We issued our report thereon dated December 21, 2016, which contained unmodified opinions on those financial statements. Our audit was conducted for the purpose of forming opinions on the financial statements that collectively comprise the basic financial statements. The accompanying schedule of expenditures of federal awards is presented for purposes of additional analysis as required by the Uniform Guidance and is not a required part of the basic financial statements. Such information is the responsibility of management and was derived from and relates directly to the underlying accounting and other records used to prepare the basic financial statements. The information has been subjected to the auditing procedures applied in the audit of the financial statements and certain additional procedures, including comparing and reconciling such information directly to the underlying accounting and other records used to prepare the basic financial statements or to the basic financial statements themselves, and other additional procedures in accordance with auditing standards generally accepted in the United States of America. In our opinion, the schedule of expenditures of federal awards is fairly stated in all material respects in relation to the basic financial statements as a whole.

BROWN ARMSTRONG

Bakersfield, California March 22, 2017 Brown Armstrong Secountaincy Corporation

FEDERAL GRANTOR/PASS-THROUGH GRANTER/ PROGRAM TITLE	PASS-THROUGH ENTITY IDENTIFICATION NUMBER	FEDERAL CFDA NUMBER	2015-16 REVENUE RECOGNIZED	2015-16 EXPENDITURES	AMOUNT PASSED THROUGH TO SUBRECIPIENTS
U.S. DEPARTMENT OF AGRICULTURE					
Direct Programs:					
Water and Waste Disposal Program	CA-WW-40-00-14	10.781	\$ 1,044,011	\$ 1,044,011	\$ -
Subtotal Water and Waste Disposal Program Cluster			1,044,011	1,044,011	
Emergency Community Water Assistance	ECWAG-CSA23 Intertie	10.763	187,896	187,896	-
Emergency Community Water Assistance - Prior Year Adjustment	ECWAG-CSA23 Intertie	10.763	104,304	104,304	
Subtotal Direct CFDA 10.763			292,200	292,200	
Passed through State Department of Health Care Services:					
Women Infant Children Nutrition Program Women Infant Children Nutrition Program - Prior Year Adjustment	15-10074 15-10074	10.557 10.557	1,325,838 832	1,325,838 832	-
Subtotal Pass-Through CFDA 10.557	10 1001	10.001	1,326,670	1,326,670	
·			1,320,070	1,320,070	
Passed through State Department of Food and Agriculture: Glassy-Winged Sharpshooter	14-0360-SF	10.025	317,023	317,023	
Glassy-Winged Sharpshooter - Prior Year Adjustment	14-0360-SF	10.025	1,119	1,119	
Asian Citrus Psyllid Detection	14-0528-SF, 15-0557-SF	10.025	266,191	266,191	
Asian Citrus Psyllid Detection - Prior Year Adjustment	14-0528-SF, 15-0557-SF	10.025	32	32	
European Grape Vine Moth	14-0565-SF, 15-0582-SF	10.025	7,907	7,907	
Light Brown Apple Moth Detection	14-0471-SF, 15-0513-SF	10.025	8,011	8,011	
Light Brown Apple Moth Detection - Prior Year Adjustment	14-0471-SF, 15-0513-SF	10.025	1	1	
Light Brown Apple Moth Regulatory - Prior Year Adjustment Light Brown Apple Moth Regulatory	14-0500-SF, 15-0475-SF, 15-0565-SF 14-0500-SF, 15-0475-SF, 15-0565-SF	10.025 10.025	81 110,040	81 110,040	
Pest Detection Trapping	15-0234	10.025	175,456	175,456	
Subtotal Pass-Through CFDA 10.025			885,862	885,861	
Passed through State Department of Public Health:					
Supplemental Nutrition Assistance Program Education (SNAP-ED)	13-20492	10.561	546,497	546,497	85,560
CalFresh & CalFresh Employment Training - Prior Year Adjustment	Not Applicable	10.561	(18,294)	(18,294)	-
CalFresh & CalFresh Employment Training	Not Applicable	10.561	3,853,749	3,853,749	
Subtotal Pass-Through CFDA 10.561			4,381,952	4,381,952	85,560
Total U.S. Department of Agriculture			7,930,695	7,930,694	85,560
U.S. DEPARTMENT OF DEFENSE					
Direct Program:					
Comm. Econ. Adj. Plan. Asst Joint Land Use Prior Year Adjustment Comm. Econ. Adj. Plan. Asst Joint Land Use Studies	EN1003-15-02 EN1003-15-02	12.610 12.610	765 37,421	765 37,421	-
Total U.S. Department of Defense			38,186	38,186	
· ·			30,100	20,100	
U.S. DEPARTMENT OF HOUSING & URBAN DEVELOPMENT Direct Programs:					
Low Income Housing Assistance Community Development Block Grants					
Community Development Block Grants	B-06-UC-06-0508	14.218	1,522	1,522	-
Community Development Block Grants	B-09-UC-06-0508	14.218	2,759	2,759	-
Community Development Block Grants	B-11-UC-06-0508	14.218		174,695	174,695
Community Development Block Grants	B-11-UC-06-0508	14.218	198,825	24,130	24,130
Community Development Block Grants	B-12-UC-06-0508	14.218	54,624	54,624	-
Community Development Block Grants Community Development Block Grants	B-13-UC-06-0508 B-14_UC-06-0508	14.218 14.218	77,575 525,683	77,575 525,683	525,683
Community Development Block Grants	B-15_UC-06-0508	14.218	1,190,132	1,190,132	1,067,109
Subtotal CFDA 14.218			2,051,120	2,051,120	1,791,617
Emergency Solutions Grant Program	E-14-UC-06-0508	14.231	15,775	15,775	15,775
Emergency Solutions Grant Program Emergency Solutions Grant Program	E-14-UC-06-0508 E-15-UC-06-0508	14.231	107,465	107,465	105,260
Subtotal CFDA 14.231			123,240	123,240	121,035
					(Continued)
					,

See accompanying notes to schedule of expenditures of federal awards and independent auditor's report on compliance for each major program and on internal control over compliance required by the Uniform Guidance.

FEDERAL GRANTOR/PASS-THROUGH GRANTER/ PROGRAM TITLE	PASS-THROUGH ENTITY IDENTIFICATION NUMBER	FEDERAL CFDA NUMBER	2015-16 REVENUE RECOGNIZED	2015-16 EXPENDITURES	AMOUNT PASSED THROUGH TO SUBRECIPIENTS
U.S. DEPARTMENT OF HOUSING & URBAN DEVELOPMENT (Continued)					
Home Partnership Investment Program	M-09-UC-05-0545	14.239	65,049	65,049	10,000
Home Partnership Investment Program	M-11-UC-05-0545	14.239	500	500	-
Home Partnership Investment Program Home Partnership Investment Program	M-13-UC-06-0545 M-14-UC-05-0545	14.239 14.239	119,960 877	119,960 877	119,960
Home Partnership Investment Program	M-15-UC-05-0545	14.239	280,413	280,413	273,062
Home Partnership Investment Program - 3rd Party Loans		14.239		4,927,060	
Subtotal CFDA 14.239			466,799	5,393,859	403,022
Continuum of Care Program	2014 Various	14.267	762,643	762,643	762,643
Continuum of Care Program	2013 Various	14.267	308,700	308,700	261,127
Subtotal CFDA 14.267			1,071,343	1,071,343	1,023,770
Total U.S. Department of Housing & Urban Development			3,712,502	8,639,562	3,339,444
U.S. DEPARTMENT OF THE INTERIOR					
Direct Programs: Coastal Impact Assistance Program	F12AF70233-001,F12AF70176	15.668	32,827	32,827	-
Subtotal Direct CFDA 15.668			32,827	32,827	
Passed through California Bureau of Land Management: Taylor Grazing Act	Not Applicable	15.227	1,889	1,889	
Subtotal Pass-Through CFDA 15.227			1,889	1,889	_
Total U.S. Department of Interior			34,716	34,716	
·			34,710	34,710	
U.S. DEPARTMENT OF JUSTICE Direct Programs:					
Bureau of Immigration & Customs Enforcement	Not Applicable	16.710	51,000	51,000	
State Criminal Alien Assistance Program	Not Applicable	16.606	128,078	128,078	
State Similar Allon Acoustance Program	Not Applicable	10.000	120,070	120,010	
Federal Asset Forfeiture	Not Applicable	16.000	55,446	55,446	
DEA Domestic Cannabis Eradication & Suppression	2015-10	16.111	54,996	54,996	-
DEA Domestic Cannabis Eradication & Suppression	2016-45	16.111	10,985	10,985	
Subtotal Direct CFDA 16.111			65,981	65,981	_
Gustowa Shoot of SATIONAL					
Justice Assistance Grant	2015-DJ-BX-0671	16.738	16,114	16,114	
Passed through California Emergency Management Agency:					
Victim Witness Assistance	VW14330400 XV15A10400	16.575	165,142	165,142	-
Unserved/Underserved Victim Advocacy and Outreach Unserved/Underserved Victim Advocacy and Outreach	XV15A10400 XV15A10400	16.575 16.575	11,837 15,097	11,837 15,097	-
Subtotal Pass-Through CFDA 16.575		10.010	192,076	192,076	
•	11)/4.4050.400	46 500	98,027	98,027	
Unserved/Underserved Victim Advocacy and Outreach	UV14050400	16.582			
Total U.S. Department of Justice			606,722	606,722	
U.S. DEPARTMENT OF LABOR					
Passed through California Employment Development Department:	1/50 470 4 0 1/000557	4			
Workforce Investment Act - Adult	K594794 & K698395	17.258	613,766	613,766	386,437
Workforce Investment Act - Youth Workforce Investment Act - Dislocated Worker & Rapid Response	K594794 & K698395 K594794 & K698395	17.259 17.278	852,084 650,793	852,084 650,793	706,610 414,081
·	NOO-TI OT & NOODOO	17.270			
Subtotal Pass-Through Workforce Investment Act Cluster			2,116,643	2,116,643	1,507,128
Total U.S. Department of Labor			2,116,643	2,116,643	1,507,128
					(Continued)

(Continued)

FEDERAL GRANTOR/PASS-THROUGH GRANTER/ PROGRAM TITLE	PASS-THROUGH ENTITY IDENTIFICATION NUMBER	FEDERAL CFDA NUMBER	2015-16 REVENUE RECOGNIZED	2015-16 EXPENDITURES	AMOUNT PASSED THROUGH TO SUBRECIPIENTS
U.S. DEPARTMENT OF TRANSPORTATION					
Direct programs:					
Airport Improvement Program	3-06-0228-041	20.106	1,361	1,361	-
Airport Improvement Program - Prior Year Adjustment	3-06-0228-041	20.106	(37,607)	(37,607)	-
Airport Improvement Program	3-06-0228-043-2015	20.106	5,432,521	5,432,521	-
Airport Improvement Program	3-06-0228-044-2015	20.106	9,350	9,350	-
Airport Improvement Program	3-06-0228-045-2015	20.106	1,626,145	1,626,145	
Subtotal Direct CFDA 20.106			7,031,770	7,031,770	
Passed through State Department of Transportation:					
Public Ways and Facilities	BPMP-5949(151)	20.205	16,489	16,489	-
Public Ways and Facilities	BHLS-5949(136)	20.205	184,610	184,610	-
Public Ways and Facilities	BHLS-5949(137)	20.205	213,684	213,684	-
Public Ways and Facilities	HSIPL-5949(148)	20.205	468,512	468,512	-
Public Ways and Facilities	HSIPL-5949(149)	20.205	792,912	792,912	-
Public Ways and Facilities - Prior year adjustment	HSIPL-5949(149)	20.205	(4,967)	(4,967)	-
Public Ways and Facilities	HSIPL-5949(154)	20.205	685,201	685,201	-
Public Ways and Facilities	BRLO-5949(019)	20.205	4,457	4,457	-
Public Ways and Facilities - Prior year adjustment	BRLO-5949(019)	20.205	(1,046)	(1,046)	-
Public Ways and Facilities	BRLO-5949(009)	20.205 20.205	8,190	8,190	-
Public Ways and Facilities Public Ways and Facilities - Prior year adjustment	BRLO-5949(065) BRLO-5949(065)	20.205	144,394 (114,728)	144,394 (114,728)	-
Public Ways and Facilities	BRLO-5949(1063)	20.205	2,048,776	2,048,776	-
Public Ways and Facilities - Prior year adjustment	BRLO-5949(116)	20.205	(74,141)	(74,141)	
Public Ways and Facilities	BRLO-5949(119)	20.205	167,367	167,367	
Public Ways and Facilities	BRLO-5949(120)	20.205	82,033	82,033	
Public Ways and Facilities	BRLO-5949(127)	20.205	130,295	130,295	-
Public Ways and Facilities	BRLO-5949(152)	20.205	11,406	11,406	-
Public Ways and Facilities	BRLO-5949(156)	20.205	8,895	8,895	-
Public Ways and Facilities	BRLO-5949(157)	20.205	12,397	12,397	-
Public Ways and Facilities	BRLS-5949(129)	20.205	131,014	131,014	-
Public Ways and Facilities	BRLS-5949(131)	20.205	209,938	209,938	-
Public Ways and Facilities	BRLS-5949(135)	20.205	49,524	49,524	-
Public Ways and Facilities - Prior year adjustment	BRLS-5949(135)	20.205	34,941	34,941	-
Safe Acctble, Flex, Effic Transp Eq Act (SAFETEA-LU)	HPLU-5949 (132)	20.205	11,760	11,760	-
Public Ways and Facilities	STPL-5949(139)	20.205	340,619	340,619	-
Federal Transportation Improvement Program	RPSTPLE-5949 (140)	20.205	107,258	107,258	-
Public Ways and Facilities	RPSTPLE 5949(144)	20.205	66	66	-
Public Ways and Facilities	RPLCML-5949(074)	20.205	79,404	79,404	-
Subtotal Pass-Through CFDA 20.205			5,749,258	5,749,260	
Office Of Traffic Safety	PS1605	20.600	90,930	90,930	-
Office Of Traffic Safety	OP1502	20.600	18,707	18,707	-
Office Of Traffic Safety - Prior Year Adjustment	OP1502	20.600	276	276	-
Office Of Traffic Safety	PS 1605	20.616	70,580	70,580	-
Office Of Traffic Safety	OP1502	20.616	17,802	17,802	-
Office Of Traffic Safety - Prior Year Adjustment	OP1502	20.616	1,963	1,963	
Subtotal Pass-Through Highway Safety Cluster			200,258	200,258	
Safe States Alliance Ped Project	14-10769	20.614	3,779	3,779	_
Safe States Alliance Ped Project - Prior Year Adjustment	14-10769	20.614	63	63	-
	14 10700	20.014			
Subtotal Pass-Through CFDA 20.614			3,842	3,842	
Total U.S. Department of Transportation			12,985,128	12,985,130	
ENVIRONMENTAL PROTECTION AGENCY					
Passed through State Water Resource Control Board:					
Public Beach Safety Grant - Prior Year Adjustment	12-046-250	66.472	(14,036)	(14,036)	
Total Environmental Protection Agency			(14,036)	(14,036)	
					(O (: 1)

(Continued)

FEDERAL GRANTOR/PASS-THROUGH GRANTER/ PROGRAM TITLE	PASS-THROUGH ENTITY IDENTIFICATION NUMBER	FEDERAL CFDA NUMBER	2015-16 REVENUE RECOGNIZED	2015-16 EXPENDITURES	AMOUNT PASSED THROUGH TO SUBRECIPIENTS
U.S. DEPARTMENT OF HEALTH & HUMAN SERVICES Direct Programs:					
Safe and Drug Free Communities - Sober Truth on Preventing Underage Drinking	h79sp020904-06	93.276	66,307	66,307	-
Behavioral Health Treatment Court Collaborative Family Drug Court	5H79SM061698-02 5H79T1024206-03	93.243 93.243	401,174 76,530	401,174 76,530	-
Subtotal CFDA 93.243			477,704	477,704	
Passed through State Department of Alcohol & Drug Programs:	44.00000	00.050	000.070	000.070	
Substance Abuse Prevention & Treatment Block Grant- Discret Funds Substance Abuse Prevention & Treatment Block Grant - PrevSet-aside	14-90098 14-90098	93.959 93.959	992,379 313,072	992,379 313,072	-
Substance Abuse Prevention & Treatment Block Grant - Friday Night/Club Substance Abuse Prevention & Treatment Block Grant - HIV Set-aside Substance Abuse Prevention & Treatment Block Grant -	14-90098 14-90098	93.959 93.959	30,000 7,854	30,000 7,854	-
Adolescent and Youth Treatment Substance Abuse Prevention & Treatment Block Grant - Perinatal	14-90098 14-90098	93.959 93.959	177,123 72,569	177,123 72,569	<u>-</u>
Subtotal CFDA 93.959			1,592,997	1,592,997	
Passed through State Department of Child Support Services: Child Support Enforcement:					
Child Support Administration Child Support EDP	Not Applicable Not Applicable	93.563 93.563	2,656,617 141,022	2,656,617 141,022	-
Subtotal CFDA 93.563	тост приновые	30.000	2,797,639	2,797,639	
Passed Through National Association of County & City Health Officials:					
Medical Reserve Corps Small Grant Program	MRC 14-1633	93.008	110	110	-
Passed Through California Family Health Council: Title X - 2015	88000-5320-71209-15	93.217	66,901	66,901	-
Title X - 2015 - Prior Year Adjustment Title X - 2016	88000-5320-71209-15 88000-5320-71209-16	93.217 93.217	7,127	7,127	-
Subtotal CFDA 93.217	00000-3320-7 1209-10	93.217	70,608 144,636	70,608 144,636	
	Net Applicable	00.074			
Health Resources Services Administration HPP Health Resources Services Admin - Prior Year Adjustment	Not Applicable Not Applicable	93.074 93.074	144,836 2,262	144,836 2,262	-
Ebola	Not Applicable	93.074	51,867	51,867	-
CDC Base PH Emergency Preparedness CDC Base PH Emergency Preparedness - Prior Year Adjustment	Not Applicable Not Applicable	93.074 93.074	457,931 52,511	457,931 52,511	
Subtotal CFDA 93.074			709,407	709,407	
TB Control Branch/Real Time Allotment	5U52PS900515-31	93.116	13,736	13,736	-
CALBRACE	15-10703	93.070	9,990	9,990	-
Lead Program	14-10051	93.197	12,355	12,355	-
Immunization Action Plan Immunization Information Syst - Prior Year Adjustment	13-20343 13-20343	93.268 93.268	107,283 (599)	107,283 (599)	
Subtotal CFDA 93.268			106,684	106,684	
Maternal Child Health (MCH)	2014-40	93.994	125,194	125,194	-
Passed through State Department of Health Care Services: Medical Assistance Program:					
Medi-Cal Administration	14-90041	93.778	285,638	285,638	-
Medi-Cal Administration - Prior Year Adjustment School Based Medi-Cal Administration	14-90041 14-90007	93.778 93.778	(6,152) 302,418	(6,152) 302,418	-
Maternal Child Health	Not Applicable	93.778	340,742	340,742	- -
Maternal Child Health - Prior Year Adjustment	Not Applicable	93.778	566	566	-
Medi-Cal Admin -Targeted Case Mgt - Prior Year Adjustment	40-1318A	93.778	2,825	2,825	-
Administration: Medi-Cal Medical Outreach and Enrollment	14-90041 Not Applicable	93.778 93.778	28,919 8,127	28,919 8,127	- -
Medi-Cal Renewal Assistance Grant	Not Applicable	93.778	26,847	26,847	- -
Administration: Medi-Cal - Prior Year Adjustment	09-86011 A01	93.778	67,417	67,417	-
Foster Care Child Hith & Disability Proyection	SLO 40	93.778	97,030	97,030	-
Child Hlth & Disability Prevention Children Services	Not Applicable SLOCO/MTP	93.778 93.778	192,769 816,787	192,769 816,787	- -
Administration: Medi-Cal - IHSS	Not Applicable	93.778	7,543,609	7,543,609	- -
Medi-Cal Administration	Not Applicable	93.778	196,668	196,668	-
Medi-Cal Administration - Prior Year Adjustment	Not Applicable	93.778	10	10	
Subtotal CFDA 93.778			9,904,220	9,904,220	(Continued)

(Continued)

See accompanying notes to schedule of expenditures of federal awards and independent auditor's report on compliance for each major program and on internal control over compliance required by the Uniform Guidance.

FEDERAL GRANTOR/PASS-THROUGH GRANTER/ PROGRAM TITLE	PASS-THROUGH ENTITY IDENTIFICATION NUMBER	FEDERAL CFDA NUMBER	2015-16 REVENUE RECOGNIZED	2015-16 EXPENDITURES	AMOUNT PASSED THROUGH TO SUBRECIPIENTS
U.S. DEPARTMENT OF HEALTH & HUMAN SERVICES (Continued) Mental Health-Substance Abuse (SAMHSA) Mental Health-Substance Abuse (SAMHSA)	Not Applicable Not Applicable	93.958 93.958	351,444 175,274	351,444 175,274	<u>.</u>
Subtotal CFDA 93.958			526,718	526,718	
Passed through State Department of Mental Health: Mental Health-McKinney Assist in Transition from Homeless	Not Applicable	93.150	58,160	58,160	58,160
Passed through State Department of Social Services: KinGap - Kingship Guardian Assistance Program KinGap - Kingship Guardian Assistance Program - Prior Year Adjustment	Not Applicable Not Applicable	93.090 93.090	230,281 (9)	230,281	
Subtotal CFDA 93.090			230,272	230,272	
Promoting Safe and Stable Families	Not Applicable	93.556	147,587	147,587	-
Refugee Cash Assistance	Not Applicable	93.566	1,795	1,795	-
Temporary Assistance for Needy Families: Assistance: CALWORKS Administration: CalWORKS, SAWS-CalWIN, TANF Administration: CalWORKS, SAWS-CalWIN, TANF - Prior Year Adjustment Subtotal CFDA 93.558	Not Applicable Not Applicable Not Applicable	93.558 93.558 93.558	3,956,630 13,052,741 (48,052) 16,961,319	3,956,630 13,052,741 (48,052) 16,961,319	<u>:</u>
Foster Care - Title IV-E:			10,001,010	10,001,010	
Administration: Probation - Title IV E Child Welfare Services - Title IV E Child Welfare Services - Title IV E - Prior Year Adjustment Assistance: Foster Care	Not Applicable Not Applicable Not Applicable Not Applicable	93.658 93.658 93.658 93.658	336,843 3,960,534 (14,247) 2,287,245	336,843 3,960,534 (14,247) 2,287,245	- - -
Subtotal CFDA 93.658			6,570,375	6,570,375	
Child Welfare Services Title IV-B Child Welfare Services Title IV-B - Prior Year Adjustment	Not Applicable Not Applicable	93.645 93.645	186,947 46	186,947 46	- -
Subtotal CFDA 93.645			186,993	186,993	
Administration: Adoption Administration: Adoption - Prior Year Adjustment Assistance: Adoption	Not Applicable Not Applicable Not Applicable	93.659 93.659 93.659	679,413 (2,940) 3,792,834	679,413 (2,940) 3,792,834	- - -
Subtotal CFDA 93.659			4,469,307	4,469,307	
Foster Care Assistance -Title XX Child Welfare Services - Title XX	Not Applicable Not Applicable	93.667 93.667	144,175 680,922	144,175 680,922	<u> </u>
Subtotal CFDA 93.667			825,097	825,097	
Independent Living Program Independent Living Program - Prior Year Adjustment	Not Applicable Not Applicable	93.674 93.674	119,191 528	119,191 528	
Subtotal CFDA 93.674			119,719	119,719	
Total U.S. Department of Health & Human Services			46,058,321	46,058,321	58,160
DEPARTMENT OF HOMELAND SECURITY Passed through-Ca Department of Boating & Waterways: Non Motorized Boating Access Development Grant	11-204-780	97.012	114,430	114,430	
Passed through California Emergency Management Agency:	11 204 700	07.012	114,400	114,400	
Disaster Grants - Public Assistance - Prior Year Adjustment Disaster Grants - Public Assistance - Prior Year Adjustment Disaster Grants - Public Assistance - Prior Year Adjustment	FEMA DSR 1952-2010/11 FEMA-1628-DR-CA	97.036 97.036	60,711 9,553	60,711 9,553	
Subtotal CFDA 97.036			70,264	70,264	
Emergency Management Performance Grants: Emergency Management Performance 2015 Emergency Management Performance 2015 Emergency Management Performance 2014 - Prior Year Adjustment Emergency Management Performance 2015 Subtotal CFDA 97.042	079-00000 2015-0049 2014-0070 2015-0049	97.042 97.042 97.042 97.042	11,400 (3) 123,472 134,869	10,500 900 (3) 123,472	- - - -
			,.30		

(Continued)

See accompanying notes to schedule of expenditures of federal awards and independent auditor's report on compliance for each major program and on internal control over compliance required by the Uniform Guidance.

FEDERAL GRANTOR/PASS-THROUGH GRANTER/ PROGRAM TITLE	PASS-THROUGH ENTITY IDENTIFICATION NUMBER	FEDERAL CFDA NUMBER	2015-16 REVENUE RECOGNIZED	2015-16 EXPENDITURES	AMOUNT PASSED THROUGH TO SUBRECIPIENTS
DEPARTMENT OF HOMELAND SECURITY (Continued)					
Homeland Security - Prior Year Adjustment	2011-0002	97.047	1,687	1,687	
Homeland Security	Stonegarden Grant 2014-0093	97.067	270.648	270.648	_
Homeland Security	2014-0093	97.067	52,050	52,050	-
Homeland Security - Prior Year Adjustment	2014-0093	97.067	(860)	(860)	-
Homeland Security - Prior Year Adjustment	2013-00110	97.067	(1)	(1)	-
Homeland Security	2014-0093	97.067	21,234	21,234	-
Homeland Security	2014-0093	97.067	8,989	8,989	-
Homeland Security	2015-0049	97.067	369	369	-
Homeland Security	2014-0093	97.067	60,169	60,169	-
Homeland Security	2015-0078	97.067	103,414	103,414	
Subtotal CFDA 97.067			516,012	516,012	
Total Department of Homeland Security			837,262	837,262	
TOTAL FEDERAL FINANCIAL AWARDS EXCLUDING LOANS CARRIED	FORWARD FROM PRIOR YEAR		\$ 74,306,139	\$ 79,233,200	\$ 4,990,292
Federal L	oan Balances With a Continuing Compliance	ce Requirement			
U.S. DEPARTMENT OF HOUSING & URBAN DEVELOPMENT Direct Programs:					
Community Development Block Grants - 3rd Party Loans		14.218		2,466,617	
Home Partnership Investment Program - 3rd Party Loans		14.239		14,064,983	
FEDERAL LOAN BALANCES CARRIED FORWARD FROM PRIOR Y	'EAR			16,531,600	
TOTAL FEDERAL FINANCIAL AWARDS INCLUDING LOANS					
				\$ 95,764,800	

COUNTY OF SAN LUIS OBISPO NOTES TO SCHEDULE OF EXPENDITURES OF FEDERAL AWARDS FOR THE YEAR ENDED JUNE 30, 2016

NOTE 1 – REPORTING ENTITY

The accompanying Schedule of Expenditures of Federal Awards (SEFA) presents the activity of all federal awards programs of the County of San Luis Obispo (County). The County's reporting entity is defined in Note 1 to the County's basic financial statements. All federal awards received directly from federal agencies as well as federal awards passed through other government agencies are included in the schedule.

NOTE 2 – BASIS OF ACCOUNTING

The accompanying SEFA is presented using the modified accrual basis of accounting for program expenditures accounted for in governmental funds and the accrual basis of accounting for expenditures accounted for in proprietary funds, as described in Note 1 of the County's basic financial statements.

NOTE 3 – RELATIONSHIP TO FINANCIAL STATEMENTS

The amounts reported in the accompanying SEFA agree, in all material respects, to amounts reported within the County's financial statements. Federal award revenues are reported principally in the County's financial statements as intergovernmental revenues in the General and Special Revenue Funds.

NOTE 4 – SUBRECIPIENTS

Of the federal expenditures presented in the SEFA, the County provided federal awards to subrecipients as follows:

CFDA Number	Program Title	 Amount
10.561	Supplemental Nutrition Assistance	\$ 85,560
93.150	Steward McKinny Projects (PATH Grant)	58,160
14.218	Community Development Block Grant/Entitlement Grants	1,791,617
14.231	Emergency Solutions Grant Program	121,035
14.239	Home Investment Partnerships Program	403,022
14.267	Continuum of Care	1,023,770
17.258	Workforce Investment Act - Adult	386,437
17.259	Workforce Investment Act - Youth	706,610
17.278	Workforce Investment Act - Dislocated Worker/Rapid Response	 414,081
		 ·
	Total	\$ 4,990,292

NOTE 5 - LOANS WITH CONTINUING COMPLIANCE REQUIREMENT

Outstanding federally-funded program loans with a continuing compliance requirement had the following balances during the year:

			Amount Outstanding			
CFDA Number	Program Title	July 1, 2015	New Loans	Loan Payments	June 30, 2016	
14.218	Community Development Block Grant/Entitlement Grants	\$ 2,466,617	\$ -	\$ -	\$ 2,466,617	
14.239	Home Investment Partnerships Program	14,144,983	4,927,060	(80,000)	18,992,043	

NOTE 6 – OTHER LOANS

Outstanding federally-funded program loans without continuing compliance requirements had the following balances during the year:

CFDA Number	Program Title	unt Outstanding une 30, 2016
10.760, 10.781	Water and Waste Program Cluster	\$ 79,396,000
66.458	State Revolving Fund	65,166,492 *
10.760	Water and Waste Program Cluster	1,438,323

^{*} This amount includes federal and state funds.

NOTE 7 – PASS-THROUGH ENTITIES' IDENTIFYING NUMBERS

When federal awards are received from a pass-through entity, the SEFA shows, if available, the identifying number assigned by the pass-through entity. When no identifying number is shown, the County determined that no identifying number is assigned for the program or the County was unable to obtain an identifying number from the pass-through entity.

NOTE 8 - TOTAL FEDERAL AWARDS EXPENDED BY CFDA NUMBER

When there is more than one program under a single CFDA number, the SEFA totals all programs under the one CFDA number. Occasionally, however, this total could not be conveniently displayed because all programs under one CFDA number were not contiguous. When this occurred, this total is not shown in the SEFA, but instead is provided below:

CFDA Number	Total Federal Expenditures	
10.760	\$ 214.902	-
10.781	1,882,087	
20.600	109,913	
20.616	90,345	

NOTE 9 – INDIRECT COST RATE

The County has elected not to use the 10 percent de minimus indirect cost rate allowed under the Uniform Guidance.

COUNTY OF SAN LUIS OBISPO SCHEDULE OF FINDINGS AND QUESTIONED COSTS FOR THE YEAR ENDED JUNE 30, 2016

SECTION I – SUMMARY OF AUDITOR'S RESULTS

Financial Statements Type of auditor's report issued: Unmodified Internal control over financial reporting: Material weakness identified? ____ Yes <u>X</u> No Significant deficiencies identified that are not considered Yes X None Reported to be material weaknesses? Noncompliance material to financial statements noted? ____ Yes <u>X</u> No Federal Awards Type of auditor's report issued on compliance for major programs: Unmodified Internal control over major federal programs: ____ Yes X No Material weakness identified? Significant deficiencies identified that are not considered to be material weaknesses? Yes X None reported Any audit findings disclosed that are required to be reported in accordance with the Uniform Guidance? Yes X No Identification of major programs: Name of Federal Program or Cluster CFDA #(s) State Administrative Matching Grants for the Supplemental Nutrition Assistance Program 10.561 Temporary Assistance for Needy Families 93.558 Airport Improvement Program 20.106 Continuum of Care Program 14.267 14.218 Community Development Block Grants The threshold for distinguishing type A and B programs was \$2,376,996. Auditee qualified as low-risk auditee? X Yes No

SECTION II – FINANCIAL STATEMENT FINDINGS

There were no findings identified in fiscal	year ending June 30,	, 2016, that require reporti	ng in accordance
with Government Auditing Standards.			

SECTION III – FEDERAL AWARD FINDINGS AND QUESTIONED COSTS

None noted.

SECTION IV - STATUS OF PRIOR YEAR FINDINGS AND QUESTIONED COSTS

2015-01: Debt Accretion

Criteria:

In accordance with *Government Auditing Standards*, internal controls should be designed to provide reasonable assurance of achieving effective and efficient operations, reliable financial and performance reporting, or compliance with applicable laws and regulations in conformity with accounting principles generally accepted in the United States of America (U.S. GAAP).

Condition:

During our audit procedures over long-term debt, it was noted the County of San Luis Obispo (the County) did not include the accreted value of the 2003 Capital Appreciation Bonds through June 30, 2015. The 2003 Series C Bonds will begin to mature on September 1, 2018, and each year thereafter until 2030. Each bond should accrete (increase) in value from the date of issuance until maturity. In accordance with the "Table of Accreted Values" in the official bond statement of the 2003 Capital Appreciation Bonds, we noted the County did not report \$35,486,164 in prior year accretion and \$4,528,978 in current year accretion.

Cause of Condition:

Per discussion with the client, the County had not previously issued debt instruments where interest is not paid until maturity and was therefore not familiar with unique accounting procedures necessary to record the accreted value component of these bonds. The County management has been aware of the accretion in value and has identified the full obligation of the bonds in debt presentations before the Board of Supervisors in a public setting. The County also has reported the full amount of debt service to maturity in the notes to the financial statements each year since inception of the bonds. However, due to the lack of familiarity with this unique type of bond, the County applied the same accounting procedures to them as used for conventional debt instruments with interest payable each year, which would have resulted in the accreted value being reporting in the Statement of Net Position in the year payable rather than as it accretes over time as required under U.S. GAAP.

Effect:

Failing to record the accreted value of long-term debt could misrepresent the financial state of the County in any given year and could result in the financial statements being materially misstated, thus not being in compliance with U.S. GAAP reporting requirements.

Recommendation:

We recommend the County adjust the outstanding balance for the 2003 Series C Capital Appreciation Bonds to include the accumulated accretion for all bonds as of June 30, 2015. In addition, we recommend the County implement the proper internal control procedures to record the full balance of outstanding debt, including accretion, for future years.

Management Response/Corrective Action Plan:

The County agrees with the finding and has recorded the correct accreted values through June 30, 2015, and has calculated the amounts to record for each fiscal year thereafter through maturity.

Current Year Status:


Implemented.

SUPPLEMENTARY SCHEDULE OF GRANT EXPENDITURES

COUNTY OF SAN LUIS OBISPO SCHEDULE OF THE GOVERNOR'S OFFICE OF EMERGENCY SERVICES AND THE BOARD OF STATE AND COMMUNITY CORRECTIONS GRANT EXPENDITURES FOR THE YEAR ENDED JUNE 30, 2016

Share of Expenditures Current Year **Expenditures Claimed** For the Period For the Year Cumulative Through Ended Federal State County As of June 30, 2015 June 30, 2016 Program June 30, 2016 Share Share Share Victim Witness Assistance - VW14330400 Personnel Services 269,246 \$ 539,611 \$ 165,142 \$ 270,365 104,546 \$ (442)Totals 270,365 \$ 269,246 \$ 539,611 165,142 104,546 (442)Unserved/Underserved Victim Advocacy and Outreach - UV14050400 Personnel Services 164,150 122,057 286,207 98,027 24,030 Totals 164,150 122,057 286,207 98,027 24,030 Unserved/Underserved CVWD - XV15A10400 Personnel Services 11,837 9,346 21,183 \$ 21,183 \$ \$ \$ Totals \$ 21,183 21,183 \$ 11,837 9,346 Unserved/Underserved Elder - XV150100400 24,443 \$ Operating Expenses 24,443 \$ 15,097 \$ 9,346 \$ - \$ Totals \$ 15,097 \$ 9,346 \$ \$ 24,443 24,443 \$ 2013 Stonegarden Grant - 2014-0093 Personnel Services 203,327 \$ \$ 18,083 185,244 \$ \$ \$ \$ Operating Expenses 11,092 11,092 Equipment 58,953 58,953 Totals \$ 18,083 255,289 \$ 273,372 \$ \$ \$





BAKERSFIELD OFFICE (MAIN OFFICE)

4200 TRUXTUN AVENUE SUITE 300

BAKERSFIELD, CA 93309

TEL 661.324.4971

FAX 661.324, 4997

EMAIL info@bacpas.com

FRESNO OFFICE

7673 N. INGRAM AVENUE

SUITE 101

FRESNO, CA 93711

TEL 559,476,3592

FAX 559.476.3593

PASADENA OFFICE

260 S. LOS ROBLES AVENUE

SUITE 310

PASADENA, CA 91101

TEL 626,204,6542

STOCKTON OFFICE

5250 CLAREMONT AVENUE

SUITE 150

STOCKTON, CA 95207

TEL 209.451.4833

REGISTERED with the Public Company Accounting Oversight Board and MEMBER of the American Institute of Certified Public Accountants

BROWN ARMSTRONG

Certified Public Accountants

INDEPENDENT AUDITOR'S REPORT ON SCHEDULE OF PASSENGER FACILITY CHARGE REVENUES AND EXPENSES

Board of Supervisors County of San Luis Obispo San Luis Obispo, California

Report on Schedule for Each Quarterly Period

We have audited the accompanying Schedule of Passenger Facility Charge Revenues and Expenses (Schedule) of the County of San Luis Obispo (County), for the annual period and each quarterly period from July 1, 2015 to June 30, 2016.

Management's Responsibility

Management is responsible for the preparation and fair presentation of the Schedule in accordance with accounting principles generally accepted in the United States of America; this includes the design, implementation, and maintenance of internal control relevant to the preparation and fair presentation of a financial schedule that is free from material misstatement, whether due to fraud or error.

Auditor's Responsibility

Our responsibility is to express opinions on this financial schedule based on our audit. We conducted our audit in accordance with auditing standards generally accepted in the United States of America and the standards applicable to financial audits contained in *Government Auditing Standards*, issued by the Comptroller General of the United States. Those standards require that we plan and perform the audit to obtain reasonable assurance about whether the financial schedule is free from material misstatement.

An audit involves performing procedures to obtain audit evidence about the amounts in the Schedule. The procedures selected depend on the auditor's judgment, including the assessment of the risks of material misstatement of the Schedule, whether due to fraud or error. In making those risk assessments, the auditor considers internal control relevant to the County's preparation and fair presentation of the Schedule in order to design audit procedures that are appropriate in the circumstances, but not for the purpose of expressing an opinion on the effectiveness of the County's internal control. Accordingly, we express no such opinion. An audit also includes evaluating the appropriateness of accounting policies used and the reasonableness of significant accounting estimates made by management, as well as evaluating the overall presentation of the Schedule.

We believe that the audit evidence we have obtained is sufficient and appropriate to provide a basis for our audit opinion.

Opinion

In our opinion, the Schedule referred to above presents fairly, in all material respects, the passenger facility charges received, held, and used by the County for the annual period and each quarterly period from July 1, 2015 to June 30, 2016, as defined by the Federal Aviation Administration of the United States of America Department of Transportation.

Other Reporting Required by Government Auditing Standards


In accordance with *Government Auditing Standards*, we have also issued our report dated March 22, 2017, on our consideration of the County's internal control over financial reporting relating to the Schedule and on our tests of its compliance with certain provisions of laws, regulations, contracts, and grant agreements. The purpose of that report is to describe the scope of our testing of internal control over financial reporting and compliance and the results of that testing, and not to provide an opinion on internal control over financial reporting or on compliance. That report is an integral part of an audit performed in accordance with *Government Auditing Standards* in considering the County's internal control over financial reporting and compliance relating to the Schedule.

This report is intended solely for the information and use of the Board of Supervisors and the County of San Luis Obispo and is not intended to be, and should not be, used by anyone other than those specified parties.

BROWN ARMSTRONG ACCOUNTANCY CORPORATION

Grown Armstrong Secountaincy Corporation

Bakersfield, California March 22, 2017



BAKERSFIELD OFFICE (MAIN OFFICE)

4200 TRUXTUN AVENUE SUITE 300

BAKERSFIELD, CA 93309

TEL 661.324.4971

FAX 661.324, 4997

EMAIL info@bacpas.com

FRESNO OFFICE

7673 N. INGRAM AVENUE

SUITE 101

FRESNO, CA 93711

TEL 559,476,3592

FAX 559.476.3593

PASADENA OFFICE

260 S. LOS ROBLES AVENUE

SUITE 310

PASADENA, CA 91101

TEL 626,204,6542

STOCKTON OFFICE

5250 CLAREMONT AVENUE

SUITE 150

STOCKTON, CA 95207

TEL 209.451.4833

BROWN ARMSTRONG

Certified Public Accountants

INDEPENDENT AUDITOR'S REPORT ON COMPLIANCE WITH REQUIREMENTS APPLICABLE TO THE PASSENGER FACILITY CHARGE PROGRAM AND ON INTERNAL CONTROL OVER COMPLIANCE

Board of Supervisors County of San Luis Obispo San Luis Obispo, California

Compliance

We have audited the compliance of the County of San Luis Obispo (County) with the compliance requirements described in the Passenger Facility Charge Audit Guide for Public Agencies, issued by the Federal Aviation Administration (Guide), for its Passenger Facility Charge Program for the annual period and each quarterly period from July 1, 2015 to June 30, 2016. Compliance with the requirements of laws and regulations applicable to its Passenger Facility Charge Program is the responsibility of the County's management. Our responsibility is to express an opinion on the County's compliance based on our audit.

We conducted our audit of compliance in accordance with auditing standards generally accepted in the United States of America; the standards applicable to financial audits contained in *Government Auditing Standards*, issued by the Comptroller General of the United States; and the Guide. Those standards and the Guide require that we plan and perform the audit to obtain reasonable assurance about whether noncompliance with the compliance requirements referred to above that could have a direct and material effect on the Passenger Facility Charge Program occurred. An audit includes examining, on a test basis, evidence about the County's compliance with those requirements and performing such other procedures, as we considered necessary in the circumstances. We believe that our audit provides a reasonable basis for our opinion. Our audit does not provide a legal determination of the County's compliance with those requirements.

In our opinion, the County complied, in all material respects, with the requirements referred to above that are applicable to its Passenger Facility Charge Program for the annual period and each quarterly period from July 1, 2015 to June 30, 2016.

Internal Control Over Compliance

Management of the County is responsible for establishing and maintaining effective internal control over compliance with the requirements of laws and regulations applicable to the Passenger Facility Charge Program. In planning and performing our audit, we considered the County's internal control over compliance with requirements that could have a direct and material effect on the Passenger Facility Charge Program in order to determine our auditing procedures for the purpose of expressing our opinion on compliance but not for the purpose of expressing an opinion on the effectiveness of internal control over compliance. Accordingly, we do not express an opinion on the effectiveness of County's internal control over compliance.

A deficiency in internal control over compliance exists when the design or operation of a control over compliance does not allow management or employees, in the normal course of performing their assigned functions, to prevent, or detect and correct, noncompliance with a type of compliance requirement of the Passenger Facility Charge Program on a timely basis.

A material weakness in internal control over compliance is a deficiency, or a combination of deficiencies, in internal control over compliance, such that there is a reasonable possibility that a material noncompliance with a type of compliance requirement of the Passenger Facility Charge Program will not be prevented, or detected and corrected on a timely basis.


Our consideration of internal control over compliance was for the limited purpose described in the first paragraph of this section and would not necessarily identify all deficiencies in internal control that might be significant deficiencies or material weaknesses. We did not identify any deficiencies in internal control over compliance that we consider to be material weaknesses. However, material weaknesses may exist that have not been identified.

This report is intended solely for the information of management, the Board of Supervisors, the U.S. Federal Aviation Administration, and the airline parties operating at the Airport and it is not intended to be, and should not be, used by anyone other than these specified parties.

BROWN ARMSTRONG

Sown Amstrong Secountary Corporation

Bakersfield, California March 22, 2017



BAKERSFIELD OFFICE (MAIN OFFICE)

4200 TRUXTUN AVENUE SUITE 300

BAKERSFIELD, CA 93309

TEL 661.324.4971

FAX 661.324, 4997

EMAIL info@bacpas.com

FRESNO OFFICE

7673 N. INGRAM AVENUE

SUITE 101

FRESNO, CA 93711

TEL 559,476,3592

FAX 559.476.3593

PASADENA OFFICE

260 S. LOS ROBLES AVENUE

SUITE 310

PASADENA, CA 91101

TEL 626,204,6542

STOCKTON OFFICE

5250 CLAREMONT AVENUE

SUITE 150

STOCKTON, CA 95207

TEL 209.451.4833

BROWN ARMSTRONG

Certified Public Accountants

INDEPENDENT AUDITOR'S REPORT ON INTERNAL CONTROL
OVER FINANCIAL REPORTING AND ON COMPLIANCE AND OTHER
MATTERS BASED ON AN AUDIT OF THE SCHEDULE OF PASSENGER
FACILITY CHARGE REVENUES AND EXPENSES PERFORMED IN
ACCORDANCE WITH GOVERNMENT AUDITING STANDARDS

Board of Supervisors County of San Luis Obispo San Luis Obispo, California

We have audited, in accordance with the auditing standards generally accepted in the United States of America and the standards applicable to financial audits contained in *Government Auditing Standards* issued by the Comptroller General of the United States, the Schedule of Passenger Facility Charge Revenues and Expenses (Schedule) of the County of San Luis Obispo (County), for the annual period and each quarterly period from July 1, 2015 to June 30, 2016, and have issued our report thereon dated March 22, 2017.

Internal Control Over Financial Reporting

In planning and performing our audit of the Schedule, we considered the County's internal control over financial reporting (internal control) relating to the Schedule to determine the audit procedures that are appropriate in the circumstances for the purpose of expressing our opinions on the Schedule, but not for the purpose of expressing an opinion on the effectiveness of the County's internal control relating to the Schedule. Accordingly, we do not express an opinion on the effectiveness of the County's internal control relating to the Schedule.

A deficiency in internal control exists when the design or operation of a control does not allow management or employees, in the normal course of performing their assigned functions, to prevent, or detect and correct, misstatements on a timely basis. A material weakness is a deficiency, or a combination of deficiencies, in internal control, such that there is a reasonable possibility that a material misstatement of the entity's financial schedule will not be prevented, or detected and corrected on a timely basis. A significant deficiency is a deficiency, or a combination of deficiencies, in internal control that is less severe than a material weakness, yet important enough to merit attention by those charged with governance.

Our consideration of internal control was for the limited purpose described in the first paragraph of this section and was not designed to identify all deficiencies in internal control that might be material weaknesses or significant deficiencies. Given these limitations, during our audit we did not identify any deficiencies in internal control that we consider to be material weaknesses. However, material weaknesses may exist that have not been identified.

Compliance and Other Matters

As part of obtaining reasonable assurance about whether the Schedule is free from material misstatement, we performed tests of the County's compliance with certain provisions of laws, regulations, contracts, and grant agreements, noncompliance with which could have a direct and material effect on the determination of financial schedule amounts. However, providing an opinion on compliance with those provisions was not an objective of our audit and, accordingly, we do not express such an opinion. The results of our tests disclosed no instances of noncompliance or other matters that are required to be reported under *Government Auditing Standards*.

Purpose of this Report

The purpose of this report is solely to describe the scope of our testing of internal control and compliance and the results of that testing, and not to provide an opinion on the effectiveness of the County's internal control or on compliance relating to the Schedule. This report is an integral part of an audit performed in accordance with *Government Auditing Standards* in considering the County's internal control and compliance relating to the Schedule. Accordingly, this communication is not suitable for any other purpose.

BROWN ARMSTRONG
ACCOUNTANCY CORPORATION

Grown Armstrong Secountaincy Corporation

Bakersfield, California March 22, 2017

COUNTY OF SAN LUIS OBISPO SCHEDULE OF PASSENGER FACILITY CHARGE REVENUES AND EXPENSES FOR THE YEAR ENDED JUNE 30, 2016

Approved Federal Application Number/ Project Description	Approved Project Allocation	Prior Period Adjustment	Receipts or Revenues Recognized	Current Year Interest Earned	Expenditures	Receipts or Revenues Recognized	Project to Date Interest Earned	Expenditures	Unliquidated Balance PFC Trust
1997-04-I and 2000-06-U									
Revenues Expenditures:	. \$ -	\$ 2,464,620	\$ -	\$ -	\$ -	\$ 6,370,839	\$ 449,991	\$ -	\$ 6,820,830
Approved Application #4/6: \$6,820,830 Terminal development and construction	6,820,830				1,660,928			4,990,186	(4,990,186)
Total 4/6: 1997-04-I and 2000-06-U	6,820,830	2,464,620			1,660,928	6,370,839	449,991	4,990,186	1,830,644
2002-07-C Revenues Expenditures:		(970,533)	381,765	-	-	1,730,271	-	-	1,730,271
Approved Application #7: \$1,730,271	1,730,271							1,730,271	(1,730,271)
Total 7: 1997-04-I and 2000-06-U	1,730,271	(970,533)	381,765			1,730,271		1,730,271	
2007-08-C Revenues Expenditures:		(1,494,087)	213,713	9,634	-	213,713	9,634	-	223,347
Approved Application #8: \$2,028,190	2,028,190							1,328,771	(1,328,771)
Total 8: 1997-04-I and 2000-06-U	2,028,190	(1,494,087)	213,713	9,634		213,713	9,634	1,328,771	(1,105,424)
Total Passenger Facility Charges	\$ 10,579,291	\$ -	\$ 595,478	\$ 9,634	\$ 1,660,928	\$ 8,314,823	\$ 459,625	\$ 8,049,228	\$ 725,220

COUNTY OF SAN LUIS OBISPO SCHEDULE OF CURRENT YEAR FINDINGS AND QUESTIONED COSTS – AIRPORT PASSENGER FACILITY CHARGE PROGRAM

There were no findings identified in the fiscal year ending June 30, 2016, that require reporting in accordance with *Government Auditing Standards* related to the Airport Passenger Facility Charge Program.

COUNTY OF SAN LUIS OBISPO STATUS OF PRIOR YEAR FINDINGS AND QUESTIONED COSTS – PASSENGER FACILITY CHARGE PROGRAM

<u>2015-02</u>:

Criteria: