EAR Overview

Registration

- 1) Open your **web browser** (Internet Explorer, Firefox, Safari, etc.).
- 2) Go to www.drinc.ca.gov
- 3) Optional View FAQ
- 4) Click on the **Registration Tab** at the top of the screen.



5) Complete all the **required fields** on the form.



6) Add a Public Water System (PWS) via one of two methods:

Method 1 – Conduct a Search

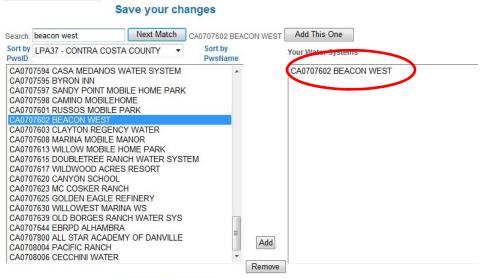
a. Type the **name** or **CA number** for the PWS. Click **Next Match** until the correct name appears to the right of the Next Match Button.



b. Once the system is listed, click "Add This One" (do not click the Add button further down on the page – See Method 2 for this button).

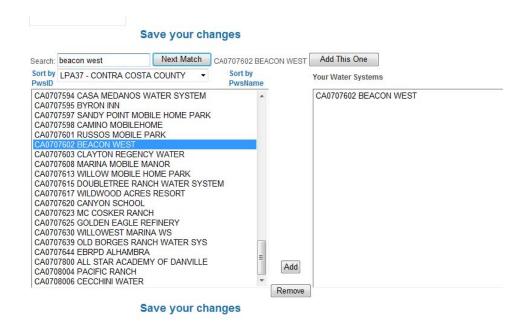


c. The water system should appear in the list of **Your Water Systems**



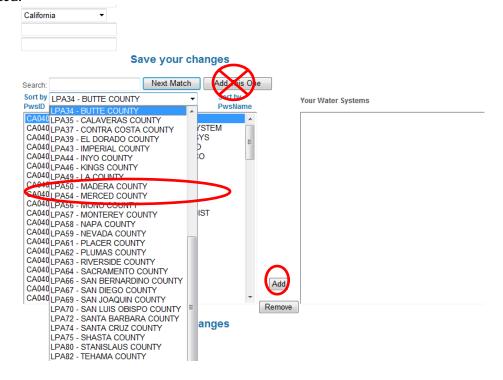
Save your changes

d. Click on Save your changes. Nothing will be saved unless you click on this link.

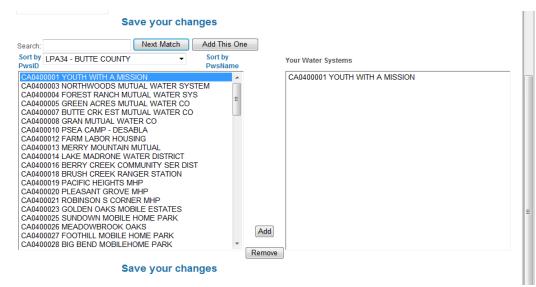


Method 2 – Select From the Dropdown Menu

 a. Select your LPA from the dropdown list. This will refresh the subset of PWS's listed.



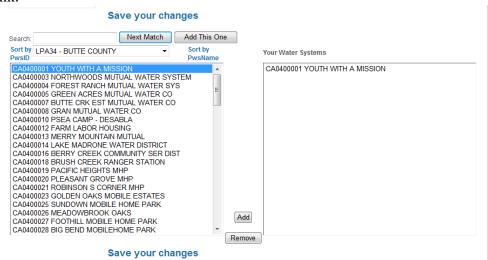
b. Scroll through the list and **click on the correct PWS**, the click on the **Add button** to the right of the list (**do not** click "Add This One")



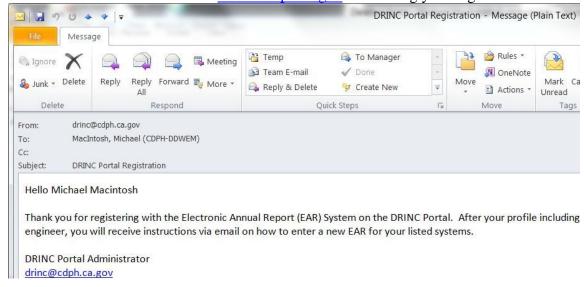
c. The water system should appear in the list of **Your Water Systems**



Click on Save your changes. Nothing will be saved unless you click on this link.



7) You will **receive an email** from drinc@cdph.ca.gov confirming your registration.



8) You may now explore the EAR site, but you cannot start your EAR until your LPA confirms your connection. This may take a3-5 days. Once confirmed, you will receive the email below (one for each water system you added).

Note: If you receive a DENIAL, contact your LPA for more information. DRINC Portal Account Approved - Message (Plain Text) Message a (2) 🚑 Reply 9 Temp Reply All To Manager N E Categorize Team E-mail Respond Quick Steps Zoom Delete Move Editing dwplpa88@cdph.ca.gov Sent: Fri 3/16/2012 10:13 AM From: MacIntosh, Michael (CDPH-DDWEM) To: Cc: DRINC Portal Account Approved Subject: 0 Hello Michael Macintosh Electronic Annual Report (EAR) System: http://drinc.ca.gov User Name: michael.macintosh@cdph.ca.gov Password: Your account has been approved to Water System: CA5800534: CAFE COLLAGE and you may now enter Electronic Annual Reports for that public **DRINC Portal Administrator** drinc@cdph.ca.gov

EAR Website

9) After you receive confirmation, login to site. Click on Login. Enter User Name



10) Enter Password.



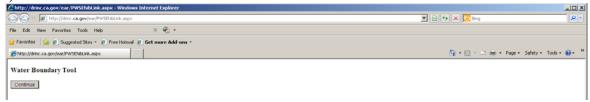
11) EAR Homepage, Water System FAQ's available



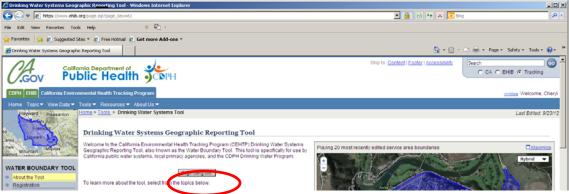
12) Water System Boundary Tool- From Home Page, Click on Water System Boundary Tool



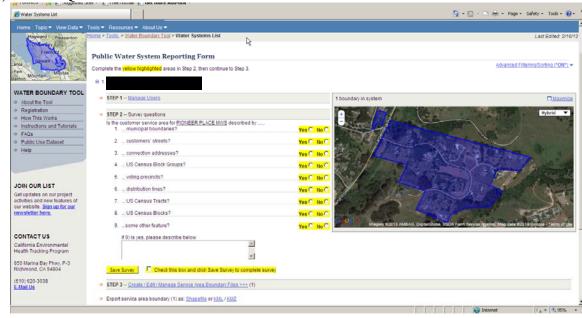
13) Click on Continue



14) Click on Begin Using Tool



15) Answer Questions/Edit as needed



16) TMF Tune-up- From Home Page, Click on TMF-Tune-Up



17) TMF Tune-up- From Home Page, Click on TMF-Tune-Up, or go to TMF website: http://neien.des.ucdavis.edu/tmf/



Completing Your EAR

18) Click on My Ear Report, then Click on Enter New 2012 EAR

